

GMT MONTHLY MEMBERSHIP PROGRESS REPORT

Results as of: 12/31/2019

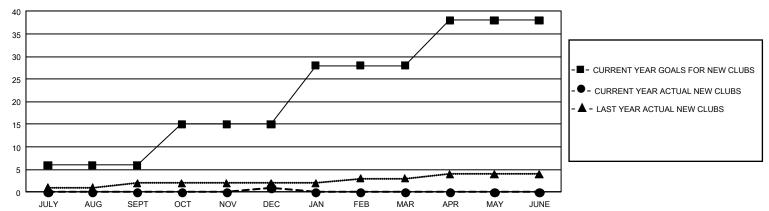
GMT Constitutional Area 4, Group A

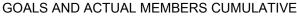
GMT: OPEN

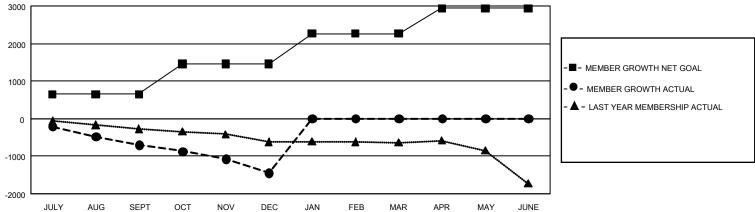
REPORT DOES NOT INCLUDE CLUBS IN UNDISTRICTED AREAS.

Clubs				Members				
RESULTS FOR 2019-2020				RESULTS FOR 2019-2020				
QUARTER	NEW CLUB GOAL	NEW CLUBS	DROPPED CLUBS	QUARTER MEME	BER GROWTH NET GOAL	MEMBER GROWTH ACTUAL	DROPPED MEMBERS ACTUAL (including transfers)	
JULY/AUG/SEPT	18	0	21	JULY/AUG/SEPT	1,935	576	1,178	
OCT/NOV/DEC	27	1	7	OCT/NOV/DEC	2,436	890	1,541	
JAN/FEB/MAR	39	0	0	JAN/FEB/MAR	2,412	0	0	
APR/MAY/JUNE	30	0	0	APR/MAY/JUNE	2,031	0	0	

GOALS AND ACTUAL NEW CLUBS CUMULATIVE







DROPPED CLUBS: 28		782 CLUBS OF 2,756 ADDED 1 OR MORE NEW MEMBERS	GENDER DISTRIBUTION MALE 50,700 (78.72%)		
DROPPED MEMBERS			FEMALE	13,703 (21.28%)	
DECEASED	425	CLICK HERE FOR CUMULATIVE	TOTAL FAMILY UNIT MEMBERS		1,827
CLUB CANCELLED 0		MEMBERSHIP DATA			004
OTHER	2,294		FAMILY MEMBERS PAYING HALF DUES		901
TOTAL	2,719				